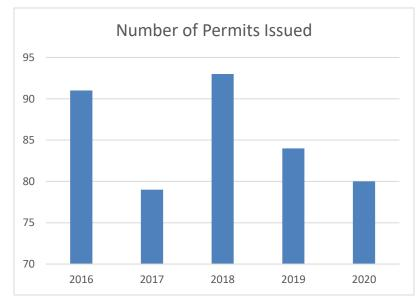




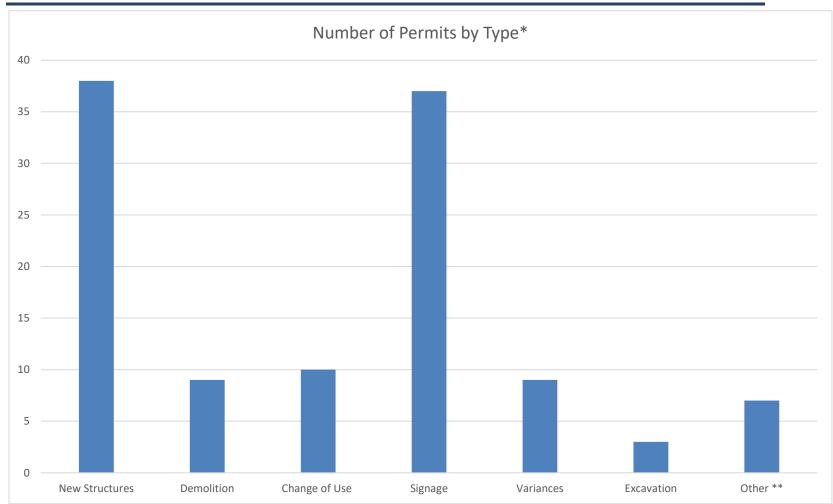
	2016	2017	2018	2019	2020 YTD
CATEGORY					
RESIDENTIAL	\$3,325,979	\$1,441,430	\$2,223,600	\$1,140,775	\$1,607,448.00
COMMERCIAL	\$1,255,500	\$6,522,600	\$6,405,071	\$4,554,380	\$4,009,200.00
INDUSTRIAL	\$60,700	\$1,383,600	\$1,452,000	\$3,847,900	\$30,000.00
INSTITUTIONAL	\$34,312,340	\$230,500	\$1,445,000	\$81,000	\$630,000.00
TOTAL PERMIT VALUE	\$38,954,519	\$9,578,130	\$11,525,671	\$9,624,055	\$6,276,648
TOTAL PERMITS	91	79	93	84	80











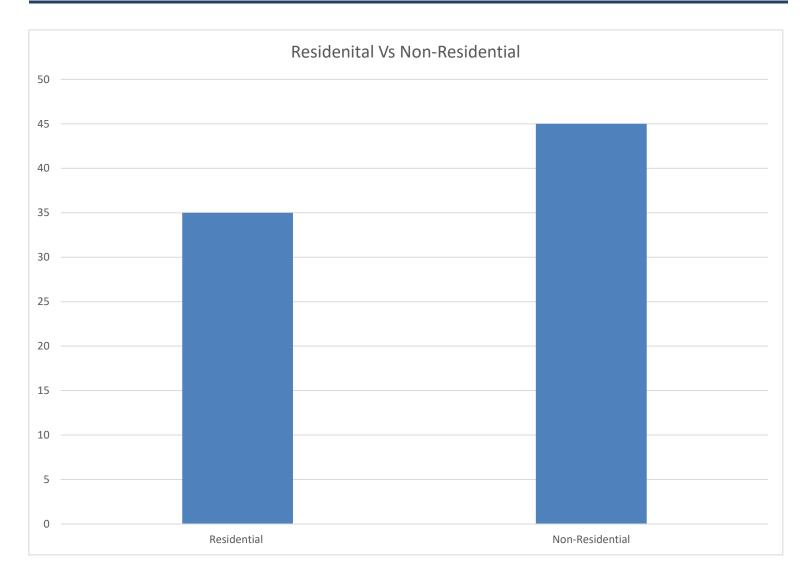
Total of Developments for 2020: 113 developments

*Number of each type is calculated based off the development amount, not permit total.

** "Other" category includes revoked, refused, withdrawn and change of hours

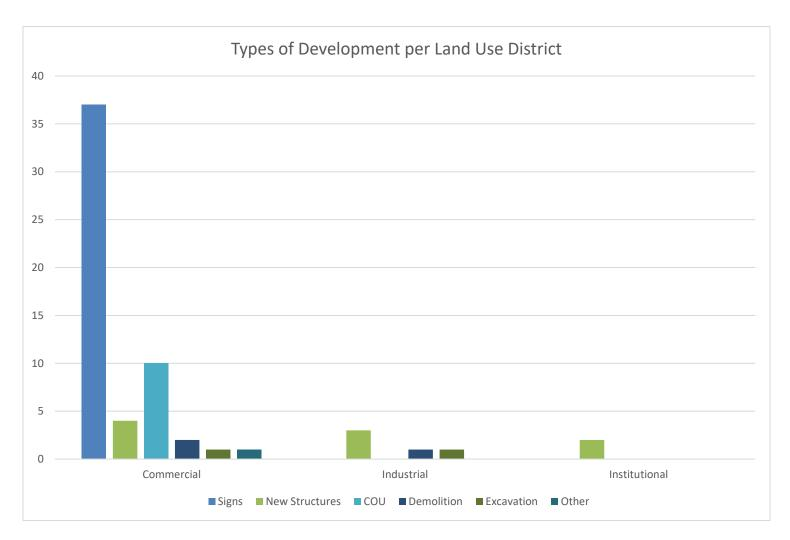








Non-Residential



- "Other" includes change of hours
- Based on developments not permits issued

DEVELOPMENT PERMIT STATS YEAR END REPORT AS OF DECEMBER 6, 2022



Overview

- In 2016 institutional values were high because of Mary Bergeron (\$9,000,000)
- In 2020 Tesla Electric Vehicle Charge Station, Chrysler Development and the Clubhouse at the Golf Course were major permits to be issued

•