

(gravel) material.

TOWN OF EDSON

APPLICATION FOR A CURB CUT/DRIVEWAY CROSSING PERMIT

Applicant Name:			
Telephone No.: Cell No.: Fax No.:			
Full Mailing Address:			
Street Address:			
Legal Description: Plan: Block: Lot(s):			
Driveway Crossing Type: (See Attached Detailed Drawings) 1. 🔲 Depressed Straight Face Concrete Curb & Gutter 2. 🗌 Depressed Monolithic Concrete Curb, Gutter & Sidewa			
3. Depressed Concrete Curb & Gutter With: 4. Culvert & Approach (provide details on page 4)			
Gravel Driveway Asphalt Driveway			
 Concrete Apron (Between C&G and sidewalk) Seperate Concrete Sidewalk 			
DEFINITIONS: "Town Authority" in this application and permit shall mean the "Director of Operations".			
Specifications & Drawings:			
Driveway Material:			
Crushed Gravel 19mm (3/4" max.) – 100mm(4") min. finish thickness, 200mm(8") min. gravel base			
Asphalt – 50mm(2") min. finish thickness, 300mm (12") min. gravel base			
Concrete – 150mm(6") min. finish thickness, 200mm (8") min. gravel base			
Culvert Size: 300mm 450mm 500mm 0ther:			
Culvert Type: Corrugated Hot Dipped Galvanized Other:			
1. Required Concrete Design: 3500 Psi At 28 Day Strength; 75mm Slump, Max.; 19mm Agg. Max.; 6% Air Entrained.			
2. All driveway/crossing base material must be granular (gravel) less than 25mm (1") in size containing no organics topsoil and be reasonably free of coal, clay and excessive silt. (Any existing organic material or recent fill must be removed before installing the granular base.) The base granular material must be <u>well compacted</u> .			
3. All asphalt driveway material must be designed and placed to acceptable Engineering Standards (in compact form).			
4. All dimensions shown on the detailed curb/gutter/sidewalk/culvert drawings are in millimeters unless not otherwise.			
5. Driveways approved to be constructed at existing curb & gutter locations must be constructed such that t existing curb & gutter must be saw cut at least 0.45m (18") beyond the dropped curb sections of the new curb a gutter. (Should a construction joint exist at or be very near the required saw cut location, then the construction joint may be used in place of the saw cut.)			
6. 3 - 10 mm Ø x 0.4m (16") long reinforcing steel bar ties must be provided at each end of the new dropped curb ar gutter. At least 0.20m (8") of the ties must be doweled into the existing curb & gutter and be securely fastened by epoxy or other equal means.			
7. A concrete apron or other hard surface must be provided between the new dropped curb & gutter and any existing separate public sidewalk for all commercial/industrial driveways. In residential districts the driveway space between the new curb & gutter and an existing sidewalk is permitted to be finished with a relatively clean granular cru			

- 8. This specification applies only to that portion of the driveway on Town administered lands.
- 9. All concrete shall be compacted by vibration.
- 10. Concrete driveway crossing work must be inspected and approval received from the Town Authority, <u>before ordering and placing of concrete</u>.
- 11. Expansion joints shall be provided at intervals of 3m o/c, for sidewalks, aprons, and curb & gutters.
- 12. All concrete work must contain a fine broomed finish.
- 13. The boulevard in which the driveway is constructed must be restored and landscaped to the satisfaction of the Town Authority. If there is an existing sidewalk that is required to be raised or lowered in the boulevard, then the maximum slope in sidewalk level ramping shall not exceed 6%.
- 14. The ditch must be left clean and free of excavation material and other debris.

CONDITION OF APPROVAL

- 1. All work shall be in accordance with the specifications and driveway/culvert crossing details which form an integral part of this application and permit.
- 2. A Final inspection of the completed work is required to be conducted by the Town Authority.
- 3. The gravel driveway on the Town administered land must be maintained at all times in such manner as to be free of any developing pot holes.
- 4. The applicant is responsible for all work and all costs related to or associated with the work, etc., of this development, unless noted otherwise by the Town Authority. Should any part of the work be found faulty, then the applicant is responsible to correct such faulty work (at the applicants own expense) to the satisfaction of the Town Authority.
- 5. Prior to commencement of construction under this approval it is the applicant's responsibility to submit a list of names, addresses and telephone numbers of ALL sub trade Contractors and the name of the General Contractor to the Town of Edson for Business License purposes. It is the applicant's responsibility to ensure all Contractors are licensed.

THE LOCATION OF THE PROPOSED DRIVEWAY AND WIDTH MUST BE SHOWN ON THE ATTACHED SITE PLAN PROVIDED FOR THIS PURPOSE OR OTHERWISE THE APPLICATION WILL NOT BE PROCESSED.

Date

OWNER/APPLICANT SIGNATURE

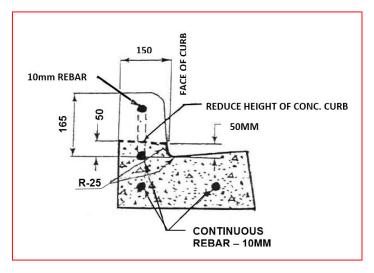
(I have read and understand the contents of this application, I do hereby agree to the conditions of approval)

ANY PERSONAL INFORMATION THAT YOU PROVIDE TO OUR OFFICE IS BEING COLLECTED FOR THE PURPOSE OF PROVIDING A MUNICIPAL SERVICE, AS SPECIFIED IN THE MUNICIPAL GOVERNMENT ACT, AND WILL ONLY BE USED IN ACCORDANCE WITH THAT ACT.

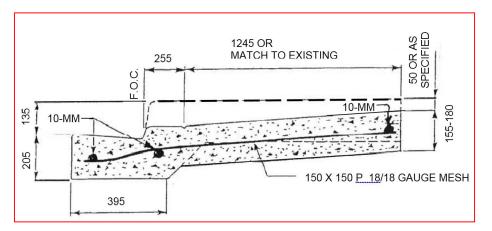
OFFICE USE ONLY

Secuity Amount: \$	Date Received:	Receipt No.:
APPLICATION APPR	OVED SUBJECT TO ABOVE NOTED CONDITIONS:	Date Application Received
Date	Town Authority	
INSPECTION OF CON	APLETED WORK APPROVED:	
Date	Town Authority	

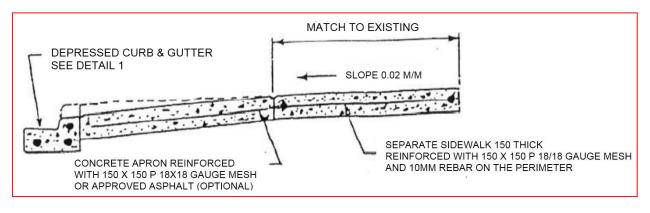
DRIVEWAY PERMIT – CROSSING DETAILS



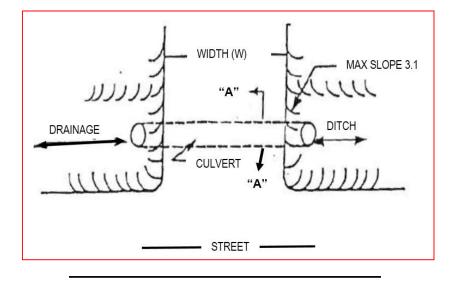
1.) DEPRESSED STRAIGHT FACE CURB & GUTTER



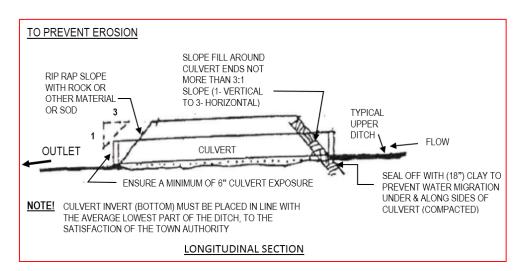
2.) DEPRESSED MONOLITHIVC CURB, GUTTER & SIDEWAK

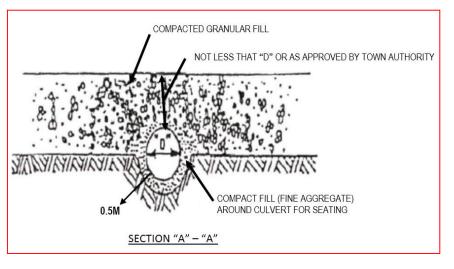


3.) DEPRESSED CURB, GUTTER & SEPARATE SIDEWALK



PLAN VIEW





4.) CULVERT CROSSING DETAILS

SITE PLAN

SHOW LOCATION OF DRIVEWAY CROSSING RELATIVE TO STREET AND PROPERTY LINES. NOTING DIMENSIONS AND OTHER DETAILS